





Weekly Epidemiological Bulletin

Integrated Disease Surveillance and response system

Islamabad week 30-2024 (22 July -28 July, 2024)

Highlight

Table 1: District most frequently suspected cases reported during Epidemiological week-30

Disease	AD	ILI	B. Diarrhe a	Measle s	Chick enpox	Viral Hep B C & D	Malaria	Tuberc ulosis	ALRI < 5 years
CHC Shah Allah Ditta	33	19							
CHC Kirpa	18	70							
CHC Rawat	42	69							
RHC Bhara kahu	38	170							
RHC Tarlai	45	45			1			7	
RHC Sihala	24	34	3				2		
BHU Gagri	12	22							
BHU Bhukkhar	41	59							
BHU Bhimber Trar	6	12							
BHU Jagiot	19	3							
BHU Jhang Syedan	26	32							
BHU Chirrah	22	43							
BHU Tumair	9	4							
BHU Pind Begwal	26	22	2						
BHU Phulgran	15	29	1						
BHU Shahdara	9	14							
BHU Sohan	35	21							
Humak Dispensary	12	13					1		
BHU Golra Sharif	21	14							
BHU Gokina	5	30							
CHC G-13	11	6	1						







Table 2: Showing week 28-2024 to 30-2024 IDSR -SITUATION REPORT

S No.		Week 28	Week 29	Week 30
1	Number of sites Reported	21	21	21
2	Influenza like Illness	666	552	731
3	AD (non-Cholera)	442	379	469
4	Bloody Diarrhea	01	05	07
5	Chickenpox/Varicella	01	0	01
6	Malaria	04	0	03
7	ALRI < 5 years	0	02	0
8	Measles	0	01	0
9	Typhoid	01	0	0
10	Dengue	0	01	01







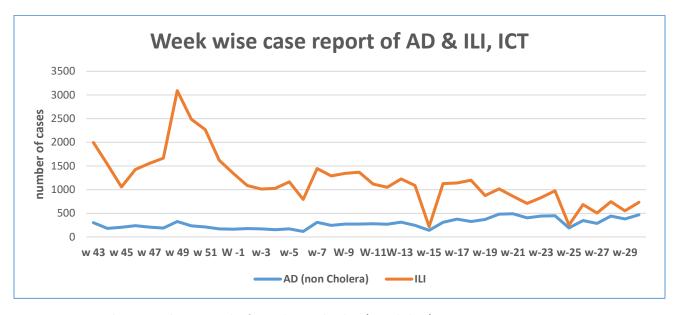


Figure 1: In week 30-2024, disease trends of ILI and acute diarrhea (non-cholera).

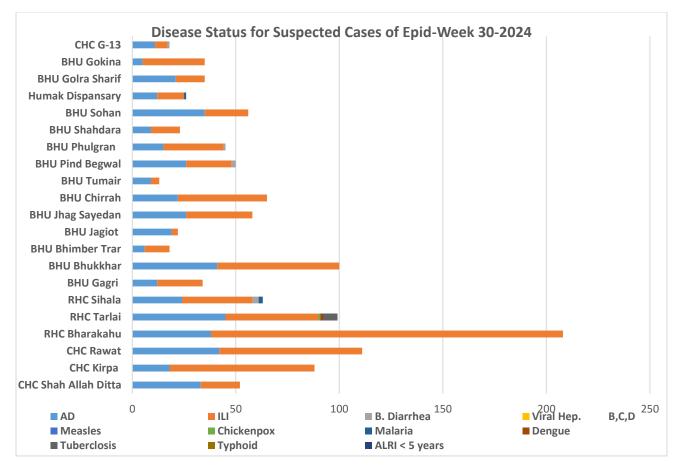


Figure 2: In week 30-2024, ILI has the upper trend with 731 cases followed by acute diarrhea (non-cholera) 469 cases.







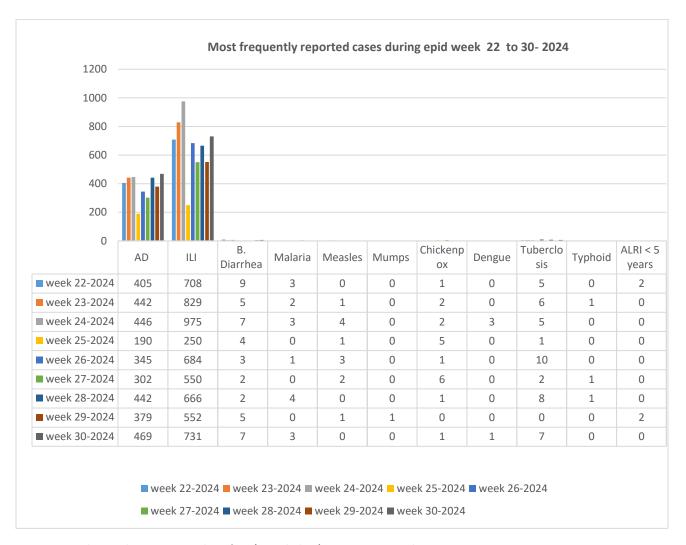


Figure 3: There is decrease in number of AD (non-Cholera) & in ILI cases week 30-2024.

COVID highlight

Sampling Reports 22 nd to 27 ^{th.} July. 2024							
Total Positive	Total Negative	Total Pending	Total Sample Taken				
0	19	0	19				

Table 3: Showing 0 % positivity rate during epidemiological week 30-2024.







Expanded Program on Immunization activities of Health Department ICT

EPI in Pakistan is coordinated at Federal Directorate of Immunization under the Ministry of National Health Services and Regulation Coordination (NHSR&C). The EPI program shall be including vaccines for prevention of vaccine preventable diseases among the adolescents and older age groups as the evidence of vaccines' effectiveness is acquired and advised by the NITAG. The immunization schedule shall thus be periodically updated as and when required depending upon the local disease burden and requirements. The health department with an objective to improve the health of all works on prevention of the diseases EPI is one of the major components. The EPI at district level is managed and supported by staff at district level and the EPI services are provided at Union council level through Fixed Centers, Outreach Vaccination sites and mobile if applicable.

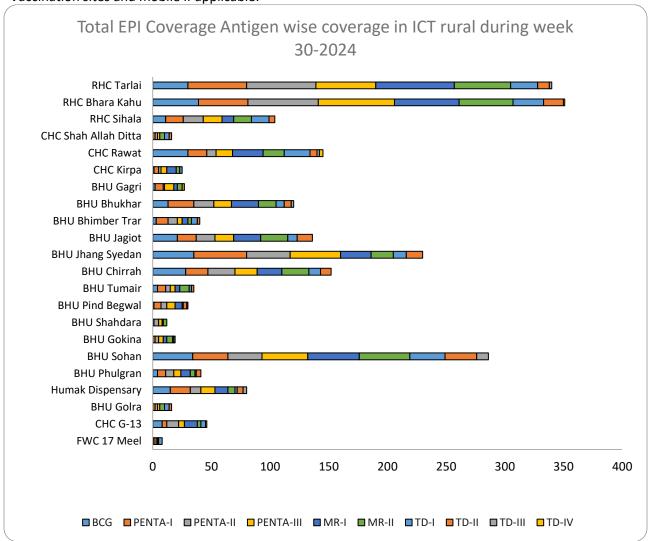


Figure 4: In week 30-2024, total coverage vaccine wise. BCG 206, Penta I 280, Penta II 276, Penta III 286, MR I 360, MR II 274, TD-I 180, TD-II 131, TD-III 21 and TD-IV-V 04.







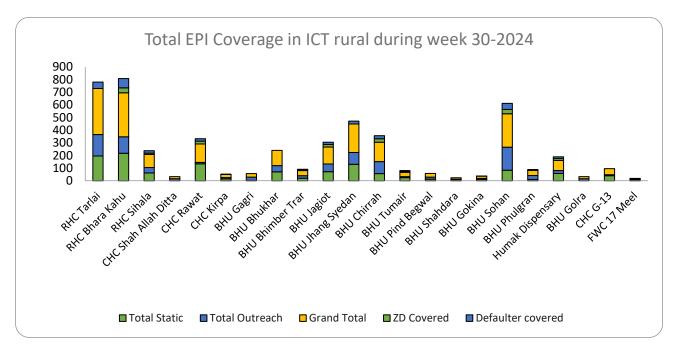


Figure 5: In week 30-2024, Total static coverage was 822, Outreach total was 989 Zero dose covered were 105, and defaulter covered were 271.

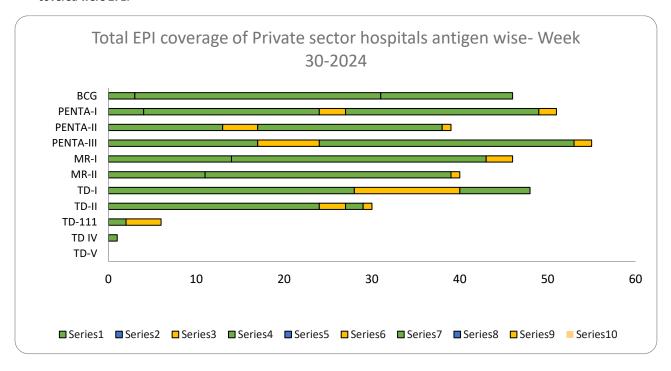


Figure 6: There is vaccine coverage of Public private partnership with private hospitals. In week 29-2024 a total of 401 doses of different antigen were given by hospitals in private sector.







Mobile Services Unit Activities of Health Department ICT

The health department with an objective to improve the health of all, free medical camps are routine activity to provide preventive and curative health services to far rural areas in Islamabad. Two medical camps were held in rural area this week at UC Pind Begwal & UC Sihala.

MSU Camp at Upara Gaon

- 1. 174 patients were examined and given treatment.
- 2. 65 clients were accessed for FP services.
- 4. 04 children received routine immunization vaccinations















MSU Camp at Upara Gaon

- 1. 134 patients were examined and given treatment.
- 2. 57 clients were accessed for FP services.
- 4. 03 children received routine immunization vaccinations















Dengue Situation Report



OFFICE OF THE DISTRICT HEALTH OFFICER ISLAMABAD, ICT

ACTIVITY REPORT OF DENGUE POSITIVE CASES, ADMITTED IN ISLAMABAD RELEASED ON 30 JULY 2024 (DATA FROM 1 JANUARY TO 30 JULY 2024, 3:00 PM)

A. Patients Count

New Patients in	Rural Area Patients		Urban Area Patients		Total Patients in	Registration of patients	Wrong address,	
Last 24 Hours	Last 24 Hours	Total cases	Last 24 Hours	Total cases	Islamabad	from other districts in ISB	Number & duplicate	
0	0	9	0	4	13	3	0	

B. Hospital Admission

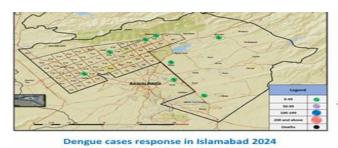
	**	Last 24 Hour Patients	Total Patients	Deaths		
S. No	Name of Hospital			Number	Areas	
1	PAKISTAN INSTITUTE OF MEDICAL SCIENCES (PIMS)	0	1	0		
2	2 FG POLY CLINIC HOSPITAL		0	0		
3	CAPITAL HOSPITAL	0	1	0		
4	SHIFA INTERNATIONAL	0	0	0		
5	FEDERAL GENERAL HOSPITAL	0	0	0		
6	6 B.B HOSPITAL (RWP)		1	0		
7	HOLY FAMILY HOSPITAL (RWP)	0	2	0		
8	DHQ HOSPITALS (RWP)	0	0	0		
9	PRIVATE LABORATARY/Others	0	8	0		
	Total		13	0		

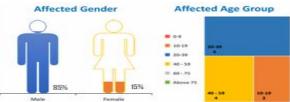
C. Response by Teams

Cases response in rural Action taken in rural limits Case response in rural Action taken in rural limits Case response in urban Action taken in urban limits

Total cases Responded in 24 Hr responded in 24 Hr responded responded in 24 Hr resp

F-11

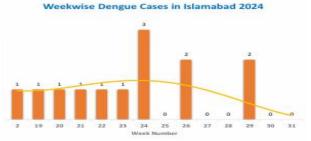




3 3 2 2 2 2 2 2 1 1 1 1 1 1 1 1 1

Sihala

■ Number of cases ■ Cases responded









Dengue Surveillance Pictures







